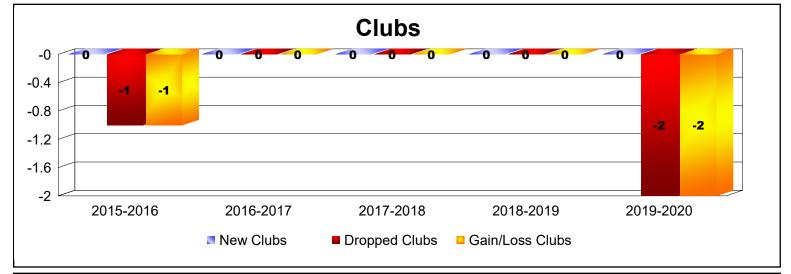
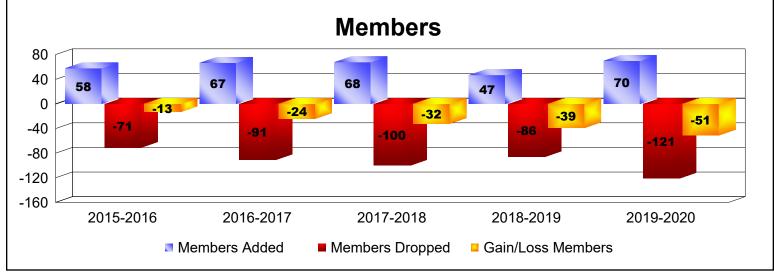
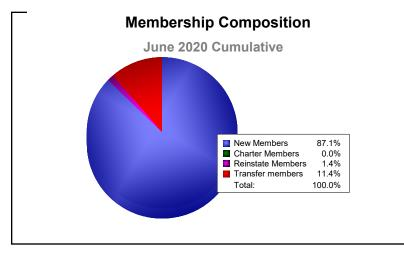
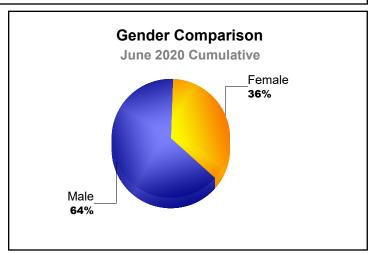
District 20 E2 As of June 2020 Cumulative

Year	New Clubs	Dropped Clubs	Gain/ Loss Clubs	New Members	Charter Members	Reinstate Members	Transfer Members	Total Member Added	Total Members Dropped	Gain/ Loss Members
2015-2016	0	-1	-1	48	0	5	5	58	-71	-13
2016-2017	0	0	0	62	1	1	3	67	-91	-24
2017-2018	0	0	0	61	0	0	7	68	-100	-32
2018-2019	0	0	0	41	0	3	3	47	-86	-39
2019-2020	0	-2	-2	61	0	1	8	70	-121	-51
Average	0	-1	-1	55	0	2	5	62	-94	-32









MBR0065 Page 1 of 1 7/7/2020 3:49:03AM